


## **Mystery Quilt 2014**


June 5<sup>th</sup> 2014



## Part 5


Cut the two 13 x 13 inch light squares in half twice diagonally. Cut the two 7 x 7 inch light squares in half once diagonally. Cut the three  $8 \frac{1}{2} \times 8 \frac{1}{2}$  inch squares in half twice diagonally.





## Border

Piece the remaining 2"-wide medium strips for the borders into 1 very long strip. Do the same with the 2"-wide dark strips and the 3  $\frac{1}{2}$ " –wide light strips. Sew these strips together along their edges as shown.



With the left over fabric cut:

Light = 4 squares  $3 \frac{1}{2} \times 3 \frac{1}{2}$  inches. Dark = 4 rectangles  $2 \times 3 \frac{1}{2}$  inches and 4 rectangles  $2 \times 5$  inches. Medium = 4 rectangles  $2 \times 5$  inches and 4 rectangles  $2 \times 6 \frac{1}{2}$  inches.

Sew together as shown. The unfinished block should measure 6  $1\!\!/\!_2$  x 6  $1\!\!/\!_2$  .

